Teacher Academy



Preventing and Intervening in (Cyber) bullying

By Levente Batar

Course details

One week course

Starting from 480€ (Cultural activities included)*

Min. 4 - max. 14 participants

Certificate of attendance included (80% of attendance required)

Available in Budapest, Dublin, Strasbourg, and Valencia

Course description

Unfortunately, (cyber) bullying can appear anywhere, anytime. Students (and sometimes even teachers) are subject to bullying in schools. It may lead to early school leaving and can affect mental and physical health, as well as the academic performance of individuals or whole groups of people. It is not acceptable. We have to deal with the problem and prove that there are solutions to it.

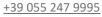
This course aims to show parents, students, teachers, and headmasters the different possibilities of prevention and intervention of daily aggression (and victimization) that occur in schools and online. The participant will learn to reduce the frequency and extent of school aggression.

Among other activities, inside or outside the classroom, participants (individually, in pairs, or in groups) will give their prepared presentations, get to know how to begin a school campaign, plan a school-based aggression prevention program together, take part in role-playing games and drama, become acquainted with conflict management strategies, shoot short videos, analyze short scenes from films, and investigate participant roles in bullying situations.

By the end of the course, participants will be able to handle difficult and aggressive students, deal with bullies and help victims, and know how to create an accepting and calm school atmosphere. They will be familiar with different intervention and prevention programs.

Course code CLA.1.CYB - https://www.teacheracademy.eu/course/cyberbullying/- Last update 19/04/2023















^{*} A 60 € late registration fee will be applied if you register less than 8 weeks before the course start date.

Teacher Academy



Learning outcomes

Participants in the course will learn how to:

- Raise and maintain awareness of bullying;
- Increase pupils' interest and motivation towards activities with a preventive character;
- Develop pupils' communication skills;
- Encourage pupils to face problems;
- Develop pupils' team spirit;
- To get the parents involved in its prevention;
- Use educational platforms to promote its prevention;
- Reduce the frequency and extent of school aggression;
- Encourage students to take a stand against bullying;
- Behave properly online.

Tentative schedule

Day 1 – Course introduction

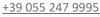
- Introduction to the course, the school, and the external week activities;
- Icebreaker activities;
- Presentations of the participants' schools.

Day 2 – Aggression, bullying and cyberbullying

- Definition of aggression;
- Aggression in animals and humans;
- Negative and positive aggression Types of aggression in schools;
- What is (not) bullying and cyberbullying?;
- Signs, types, features, and possible reasons why;
- Researches about them:
- Children with a higher risk of being bullied;
- Children at risk for being bullies;
- Participant roles in bullying situations;
- Virtual world, online behavior dangers of using the Internet, cyber predators;
- Types and signs of cyberbullying;
- Differences and similarities between them;
- Impact on its victims, bullies, bystanders, families, and schools.

Course code CLA.1.CYB - https://www.teacheracademy.eu/course/cyberbullying/- Last update 19/04/2023















Teacher Academy



Day 3 – Prevention & Intervention – What schools can do

- Implementing bullying prevention programmes;
- Developing Anti-Bullying Policies and Procedures;
- Organizing Anti-Bullying Day;
- Involving students (Peer education);
- Starting school campaigns or projects;
- Creating a common website.

Day 4 – Prevention & Intervention – What school staff can do

- Providing sensitivity training for students and teachers;
- Creating an accepting and relaxed school atmosphere;
- Using educational platforms to promote its prevention;
- Making surveys, publishing the results;
- Having cooperative vs. competitive classrooms;
- Building positive relationships in the school;
- Applying conflict management;
- Using drama techniques.

Day 5 - Prevention & Intervention - what parents and students can do

- Improving children's empathy and self-confidence;
- Teaching children about tolerance and diversity;
- Using nonviolent communication;
- Monitoring children's internet usage?;
- Teaching children about Internet safety.

Day 6 – Course closure & excursion

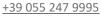
- Course evaluation: round-up of acquired competencies, feedback, and discussion;
- Awarding of the course Certificate of Attendance;
- Excursion and other external cultural activities.

*The schedule describes likely activities but may differ significantly based on the requests of the participants, and the trainer delivering the specific session. Course modifications are subject to the trainer's discretion. If you would like to discuss a specific topic, please indicate it at least 4 weeks in advance.

Our courses usually include two cultural activities. Further information is available on the webpage of each course location.

Course code CLA.1.CYB - https://www.teacheracademy.eu/course/cyberbullying/- Last update 19/04/2023

















europass

Teacher Academy



About the provider

With more than 250 courses available all over Europe and more than 12.000 participants per year, Europass is the largest network of high-quality providers of teacher training courses.

In every Europass Academy, trainers of diverse experiences and backgrounds are ready to foster human and professional connections among educators, all while delivering high-quality, innovative

Furthermore, thanks to the hands-on, collaborative nature of the Europass courses, plenty of opportunities to start new projects and lifelong friendships are given.

Explore other Europass courses, visit <u>www.teacheracademy.eu</u>













+39 055 247 9995